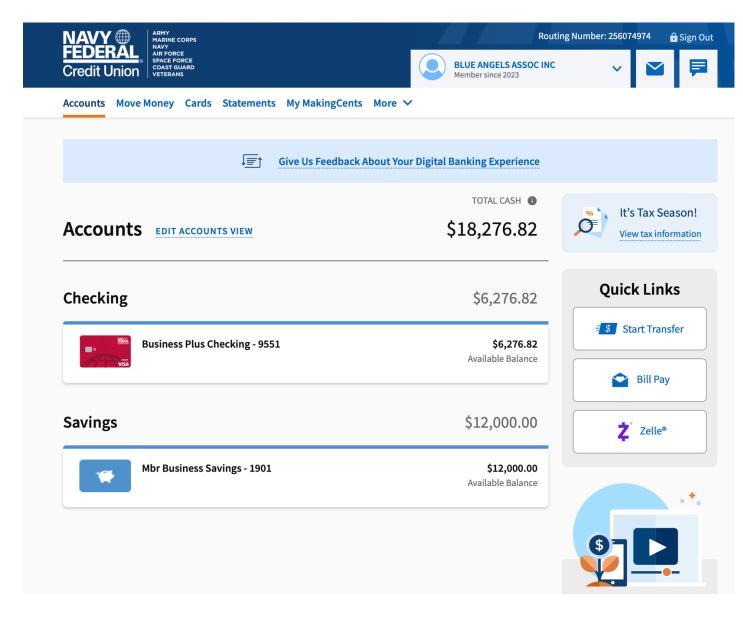
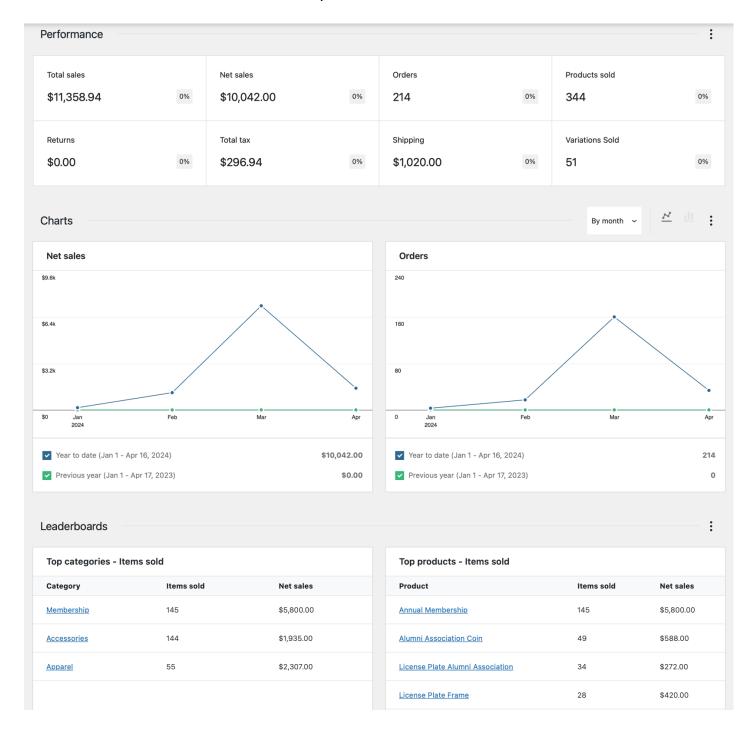


## Finance and Accounting Report – NFCU Statement & WooCommerce 16 April 2024





# Finance and Accounting Report – NFCU Statement & WooCommerce 16 April 2024





## Finance and Accounting Report – NFCU Statement & WooCommerce 16 April 2024



Blue Angels Alumni Association

Home

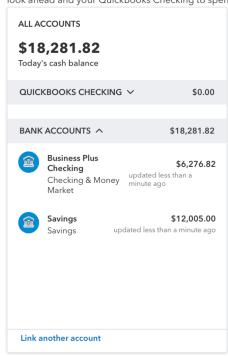
Cash flow

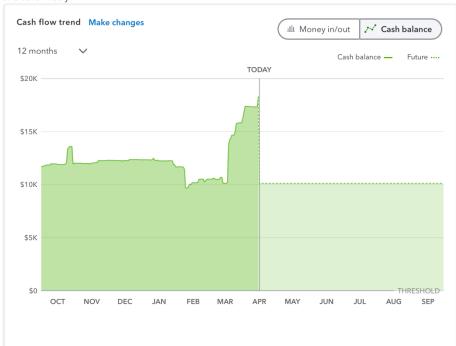
Planner

#### Conquer your cash flow

Plan better, save better, and master your money–all in one spot. Use the planner to

look ahead and your QuickBooks Checking to spend and save wisely.





Give us fee

Get or send money

### Blue Angels Alumni Association

#### Statement of Financial Position

As of April 16, 2024

|  | TOTAL                            |
|--|----------------------------------|
| ASSETS   |                                  |
| Current Assets   |                                  |
| Bank Accounts  |                                  |
| Business Plus Checking   | 12,433.77                        |
| Savings  | 12,000.00                        |
| Total Bank Accounts  | \$24,433.77                      |
| Other Current Assets   |                                  |
| Undeposited Funds  | 0.00                             |
| Total Other Current Assets   | \$0.00                           |
| Total Current Assets   | \$24,433.77                      |
| TOTAL ASSETS   | \$24,433.77                      |
| LIABILITIES AND EQUITY   |                                  |
| Liabilities  |                                  |
| Current Liabilities  |                                  |
| Other Current Liabilities  |                                  |
| Florida Department of Revenue Payable                                    | 0.00                             |
| Out Of Scope Agency Payable  | 0.00                             |
| Total Other Current Liabilities  | \$0.00                           |
|  |                                  |
| Total Current Liabilities  | \$0.00                           |
| Total Current Liabilities  Total Liabilities                             | \$0.00<br>\$0.00                 |
|  |                                  |
| Total Liabilities  |                                  |
| Total Liabilities Equity   | \$0.00                           |
| Total Liabilities  Equity Opening Balance Equity                         | \$0.00<br>13,749.27<br>-1,049.42 |
| Total Liabilities  Equity Opening Balance Equity Unrestricted Net Assets | <b>\$0.00</b><br>13,749.27       |

### Blue Angels Alumni Association

#### Statement of Activity

January 1 - April 16, 2024

|  | TOTAL                               |
|--|-------------------------------------|
| Revenue  |                                     |
| 2024 Association Biennial Reunion                      |                                     |
| Entertainment  | -100.00                             |
| Transportation Fees                                    | -400.00                             |
| Venue Services Total 2024 Association Biennial Reunion | -200.00                             |
|  | -700.00                             |
| Merchandise Sales                                      | 11,653.42                           |
| Program Income   | F 000 00                            |
| Membership Dues  Total Program Income                  | 5,800.00<br><b>5,800.00</b>         |
|  |                                     |
| Total Revenue  | \$16,753.42                         |
| GROSS PROFIT   | \$16,753.42                         |
| Expenditures   |                                     |
| Bank Charges   | 24.00                               |
| Merchandise  | 1,760.31                            |
| Operations   | 222.27                              |
| Postage, Mailing Service                               | 683.87                              |
| Printing and Copying Web Services                      | 78.11<br>105.00                     |
| Total Operations                                       | 866.98                              |
|  | 300.30                              |
| Other Types of Expenses Insurance - Liability, D and O | 866.07                              |
| Total Other Types of Expenses                          | 866.07                              |
| QuickBooks Payments Fees                               | 491.47                              |
| Unapplied Cash Bill Payment Expense                    | 1,010.25                            |
| Total Expenditures                                     | \$5,019.08                          |
| NET OPERATING REVENUE                                  | \$11,734.34                         |
|  | φ11,75 <del>4</del> .5 <del>4</del> |
| Other Revenue Interest Earned                          | 4.58                                |
| Total Other Revenue                                    |                                     |
|  | \$4.58                              |
| Other Expenditures Reconciliation Discrepancies-1      | 5.00                                |
| Total Other Expenditures                               | \$5.00                              |
| NET OTHER REVENUE                                      |                                     |
|  | \$ -0.42                            |
| NET REVENUE  | \$11,733.92                         |